

ZF 5060 V

8° V-drive, remote mount marine transmission.

Description

- 3 shaft, reverse reduction transmission with hydraulic clutch mounted on the input shaft and another one mounted on the reverse shaft. Input drive on opposite side to output drive.
- Non-reversing NR version also available .
- Fully works tested, reliable and simple to install .
- Suitable for high performance applications in all types of fast craft, luxury motoryachts, patrol vessels, crew-boats etc
- Compatible with all types of engines and propulsion systems, including waterjets and surface-piercing propellers and cpps.
- Compact, space-saving design, complete with oil cooler, pump and full flow filter.
- Design, manufacture and quality control standards comply with ISO 9001.

- Lightweight cast aluminum alloy housing resistant to sea water corrosion. .
- Case hardened and precisely ground gear teeth for long life and smooth running.
- Output shaft thrust bearing designed to take maximum propeller thrust astern and ahead .
- Smooth and reliable hydraulic shifting with electric actuation .
- Emergency "get home" capability .
- Suitable for twin engine installation (same ratio and torque capacity enginewise or counter-enginewise) .
- Airborn and structure born noise in accordance to ISO 8579.

Options

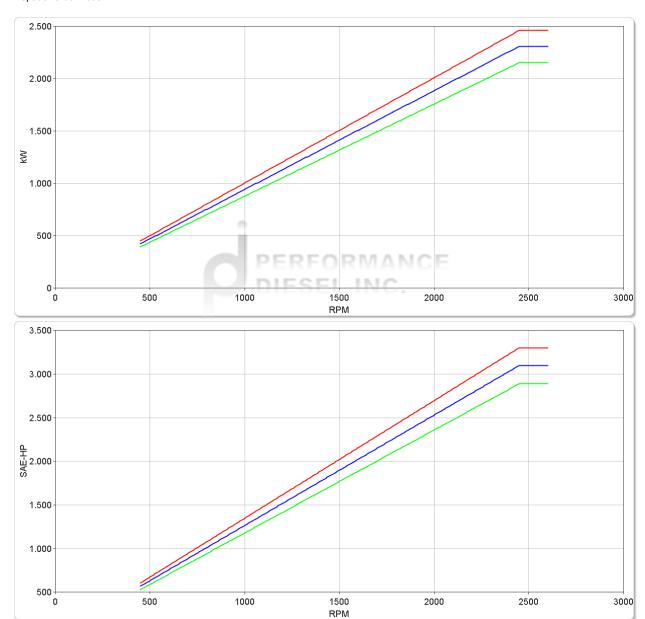
- Engine-matched torsional coupling .
- Mounting brackets.
- Propeller shaft flange and coupling bolt sets .
- Input flange .
- Mechanical actuation with lever for attachment of push-pull cable .
- Monitoring kit .
- Trailing pump .
- DIESEL INC. • Classification by all major Classification Societies on request .
- Trolling valve(electrical).
- "AUTOTROLL" .
- Live PTO's: Pump shaft driven, input shaft driven, TOP PTO.

ZF 5060 V Ratings

Pleasure Duty

RATIOS		MAX. TORQUE POWER/RPM INPUT POWER CAPACITY									
+	Nm	ftlb	kW	hp	kW	hp	kW	hp	kW	hp	RPM
2100 rpm 2300 rpm 2450 rpm) rpm	
1.512*, 1.757*, 2.029, 2.2 2.467, 2.714*, 2.962	250*, 9600	7081	1.0052	1.3480	2111	2831	2312	3100	2463	3303	2600
3.222*	9010	6645	0.9435	1.2652	1981	2657	2170	2910	2311	3100	2600
3.429*	8400	6196	0.8796	1.1795	1847	2477	2023	2713	2155	2890	2600

^{*} Special Order Ratio.

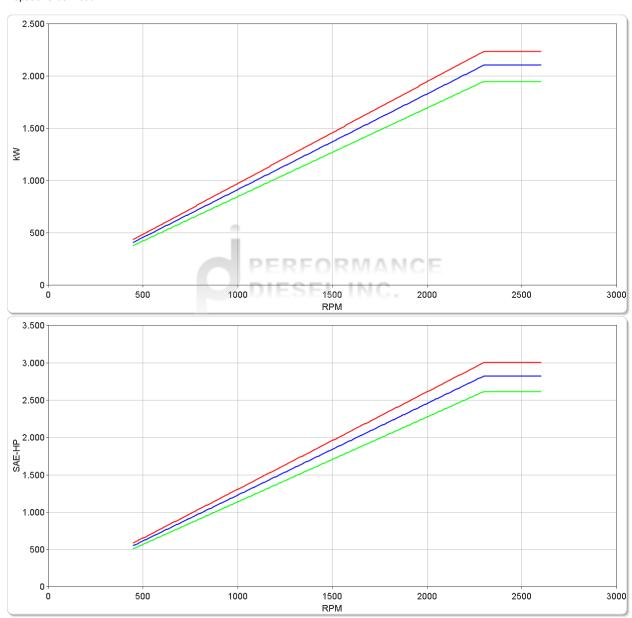


ZF 5060 V Ratings

Light Duty

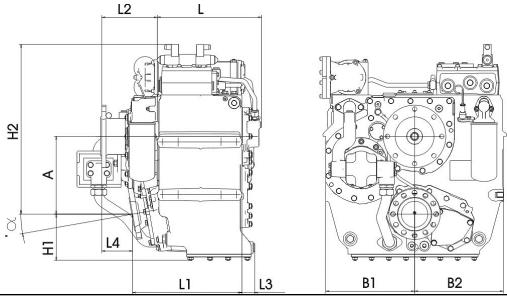
	RATIOS	MAX. TORQUE POWER/RPM				INPUT POWER CAPACITY					MAX. RPM	
		Nm	ftlb	kW	hp	kW	hp	kW	hp	kW	hp	S. IVI
1800 rpm 2100 rpm 2300 rpm) rpm			
	1.512*, 1.757*, 2.029, 2.250*, 2.467, 2.714*, 2.962	9300	6859	0.9738	1.3059	1753	2351	2045	2742	2240	3004	2600
	3.222*	8745	6450	0.9157	1.2280	1648	2210	1923	2579	2106	2824	2600
	3.429*	8101	5975	0.8483	1.1376	1527	2048	1781	2389	1951	2616	2600

^{*} Special Order Ratio.



ZF 5060 V

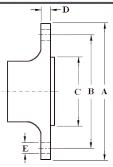
Dimensions



mm (inches)												
Angle	Α	B ₁	B ₂	H ₁	H ₂	15	L1 /	L ₂	L ₃	L4		
8.0	369 (14.5)	425 (16.7)	425 (16.7)	221 (8.70)	764 (30.1)	425 (16.7)	539 (21.2)	285 (11.2)	49.0 (1.90)	136 (5.40)		
	Weight kg (lb)						Oil Capacity Litre (US qt)					
768 (1,690)					42.0 (44.5)							

Output Coupling Dimensions

_		_											
		۸	D		0		1	2	00	Bolt Holes			
	,	^		Ь					No.	Diameter (E)			
m	nm	in	mm	in	mm	in	mm	in	INO.	mm	in		
2	65	10.4	230	9.06	175	6.89	25.0	0.98	15	22.2	0.87		





Duty Definitions

PLEASURE DUTY DEFINITION Highly intermittent operation with very large variations in engine speed and power

Average engine operating 500 hours/year

hours limit: 300 hours/year for mechanical gearboxes

Typical hull forms: Planing.

Typical applications: Private, non-commercial, non-charter sport/leisure activities.

LIGHT DUTY DEFINITION Intermittent operation with large variations in engine speed and power

Average engine operating 2500 hours/year

hours limit: (for hydraulic gearboxes smaller than the ZF 650 series, 2000 hours/year).

Typical hull forms: Planing and semi-displacement.

Typical applications: Private and charter, sport/leisure activities, naval and police activities.

Duty Ratings

Ratings apply to marine diesel engines at the indicated speeds. At other engine speeds, the respective power capacity (kW) of the transmission can be obtained by multiplying the Power/Speed ratio by the speed. Approximate conversion factors:

1 kW = 1.36 metric hp

1 kW = 1.34 U.S. hp (SAE)

1 U.S. hp = 1.014 metric hp

1 Nm = 0.74 lb.ft.

Ratings apply to right hand turning engines, i.e. engines having counterclockwise rotating flywheels when viewing the flywheel end of the engine. These ratings allow full power through forward and reverse gear trains, unless otherwise stated.

Contact your nearest ZF Sales and Service office for ratings applicable to gas turbines, gasoline (petrol) engines, as well as left hand turning engines, and marine transmissions for large horsepower capacity engines.

Ratings apply to marine transmissions currently in production or in development and are subject to change without prior notice.

NOTE: THE MAXIMUM RATED INPUT POWER MUST NOT BE EXCEEDED (SEE RESPECTIVE RATINGS IN THE TECHNICAL DATA SHEETS)

Safe Operating Notice

The safe operation of ZF products depends upon adherence to technical data presented in our brochures. Safe operation also depends upon proper installation, operation and routine maintenance and inspection under prevailing conditions and recommendations set forth by ZF. Damage to transmission caused by repeated or continuous emergency manoeuvres or abnormal operation is not covered under warranty. It is the responsibility of users and not ZF to provide and install guards and safety devices, which may be required by recognized safety standards of the respective country (e.g. for U.S.A. the Occupational Safety Act of 1970 and its subsequent provisions).

Monitoring Notice

The safe operation of ZF products depends upon adherence to ZF monitoring recommendations presented in our operating manuals, etc. It is the responsibility of users and not ZF to provide and install monitoring devices and safety interlock systems as may be deemed prudent by ZF. Consult ZF for details and recommendations.

Torsional Responsibility and Torsional Couplings

The responsibility for ensuring torsional compatibility rests with the assembler of the drive and driven equipment. ZF can accept no liability for gearbox noise caused by vibrations or for damage to the gearbox, the flexible coupling or to other parts of the drive unit caused by this kind of vibration. Contact ZF for further information and assistance. ZF recommends the use of a torsional limit stop for single engine powered boats, wherein loss of propulsion power can result in loss of control. It is the buyer's responsibility to specify this option, which can result in additional cost and a possible increase in installation length.

ZF can accept no liability for personal injury, loss of life, or damage or loss of property due to the failure of the buyer to specify a torsional limit stop. ZF selects torsional couplings on the basis of nominal input torque ratings and commonly accepted rated engine governed speeds. Consult ZF for details concerning speed limits of standard offering torsional couplings, which can be less than the transmission limit. Special torsional couplings may be required for Survey Society Ice Classification requirements.

